**Representative Photo** 

### APPLEBEE'S EXCLUSIVE NET LEASED OFFERING



New Boston, OH 45662

# **Confidentiality and Disclaimer**

Marcus & Millichap hereby advises all prospective purchasers of Net Leased property as follows:

The information contained in this Marketing Brochure has been obtained from sources we believe to be reliable. However, Marcus & Millichap has not and will not verify any of this information, nor has Marcus & Millichap conducted any investigation regarding these matters. Marcus & Millichap makes no guarantee, warranty or representation whatsoever about the accuracy or completeness of any information provided.

As the Buyer of a net leased property, it is the Buyer's responsibility to independently confirm the accuracy and completeness of all material information before completing any purchase. This Marketing Brochure is not a substitute for your thorough due diligence investigation of this investment opportunity. Marcus & Millichap expressly denies any obligation to conduct a due diligence examination of this Property for Buyer.

Any projections, opinions, assumptions or estimates used in this Marketing Brochure are for example only and do not represent the current or future performance of this property. The value of a net leased property to you depends on factors that should be evaluated by you and your tax, financial and legal advisors.

Buyer and Buyer's tax, financial, legal, and construction advisors should conduct a careful, independent investigation of any net leased property to determine to your satisfaction with the suitability of the property for your needs.

Like all real estate investments, this investment carries significant risks. Buyer and Buyer's legal and financial advisors must request and carefully review all legal and financial documents related to the property and tenant. While the tenant's past performance at this or other locations is an important consideration, it is not a guarantee of future success. Similarly, the lease rate for some properties, including newly-constructed facilities or newlyacquired locations, may be set based on a tenant's projected sales with little or no record of actual performance, or comparable rents for the area. Returns are not guaranteed; the tenant and any guarantors may fail to pay the lease rent or property taxes, or may fali to comply with other material terms of the lease; cash flow may be interrupted in part or in whole due to market, economic, environmental or other conditions. Regardless of tenant history and lease guarantees, Buyer is responsible for conducting his/her own investigation of all matters affecting the intrinsic value of the property and the value of any long-term lease, including the likelihood of locating a replacement tenant if the current tenant should default or abandon the property, and the lease terms that Buyer may be able to negotiate with a potential replacement tenant considering the location of the property, and Buyer's legal ability to make alternate use of the property.

By accepting this Marketing Brochure you agree to release Marcus & Millichap Real Estate Investment Services and hold it harmless from any kind of claim, cost, expense, or liability arising out of your investigation and/or purchase of this net leased property.

#### CONFIDENTIALITY AND DISCLAIMER

The information contained in the following Marketing Brochure is proprietary and strictly confidential. It is intended to be reviewed only by the party receiving it from Marcus & Millichap and should not be made available to any other person or entity without the written consent of Marcus & Millichap. This Marketing Brochure. has been prepared to provide summary, unverified information to prospective purchasers, and to establish only a preliminary level of interest in the subject property. The information contained herein is not a substitute for a thorough due diligence investigation. Marcus & Millichap has not made any investigation, and makes no warranty or representation, with respect to the income or expenses for the subject property, the future projected financial performance of the property, the size and square footage of the property and improvements, the presence or absence of contaminating substances. PCB's or asbestos, the compliance with State and Federal regulations, the physical condition of the improvements thereon, or the financial condition or business prospects of any tenant, or any tenant's plans or intentions to continue its occupancy of the subject property. The information contained in this Marketing Brochure has been obtained from sources we believe to be reliable; however, Marcus & Millichap has not verified, and will not verify, any of the information contained herein, nor has Marcus & Millichap conducted any investigation regarding these matters and makes no warranty or representation whatsoever regarding the accuracy or completeness of the information provided. All potential buyers must take appropriate measures to verify all of the information set forth herein.

#### NON-ENDORSEMENT NOTICE

Marcus & Millichap Real Estate Investment Services, Inc. ("M&M") is not affiliated with, sponsored by, or endorsed by any commercial tenant or lessee identified in this marketing package. The presence of any corporation's logo or name is not intended to indicate or imply affiliation with, or sponsorship or endorsement by, said corporation of M&M, its affiliates or subsidiaries, or any agent, product, service, or commercial listing of M&M, and is solely included for the purpose of providing tenant lessee information about this listing to prospective customers.

ALL PROPERTY SHOWINGS ARE BY APPOINTMENT ONLY. PLEASE CONSULT YOUR MARCUS & MILLICHAP AGENT FOR MORE DETAILS.

#### SPECIAL COVID-19 NOTICE

All potential buyers are strongly advised to take advantage of their opportunities and obligations to conduct thorough due diligence and seek expert opinions as they may deem necessary, especially given the unpredictable changes resulting from the continuing COVID-19 pandemic. Marcus & Millichap has not been retained to perform, and cannot conduct, due diligence on behalf of any prospective purchaser. Marcus & Millichap's principal expertise is in marketing investment properties and acting as intermediaries between buyers and sellers. Marcus & Millichap and its investment professionals cannot and will not act as lawyers, accountants, contractors, or engineers. All potential buyers are admonished and advised to engage other professionals on legal issues, tax, regulatory, financial, and accounting matters, and for questions involving the property's physical condition or financial outlook. Projections and pro forma financial statements are not guarantees and, given the potential volatility created by COVID-19, all potential buyers should be comfortable with and rely solely on their own projections, analyses, and decision-making.



### **Table of Contents**

Investment Highlights	4
Financial Analysis & Investment Summary	5
Concept & Tenant Overview	6
Thrive Restaurant Group Overview	7-9
Surrounding Area	10
Location Overview	11
Property Photos	12
Surrounding Area Photos	13
Local Map	14
Regional Map	15
Demographics	16
Market Overview	17









#### **Optimal Lease Structure**

- ✓ 15-Year Triple Net (NNN) Lease with Zero Landlord Responsibilities
- ✓ Attractive Rental Increases | 1.50% Annually
- ✓ Four (4) Tenant Renewal Periods of Five (5) Years Each

#### **Compelling Location Fundamentals**

- ✓ Prime Location Along a Main Thoroughfare | Gallia Street has an Average Daily Traffic Count of 29,000 | Connects the Cities of New Boston and Portsmouth
- ✓ Located in one of the Main Retail Hubs in New Boston | Major Retail and Restaurant Concepts Include: Walmart, Arby's, Bob Evans, Tractor Supply Co, CVS, Ollie's Bargain Outlet, Advance Auto and many more
- ✓ Located Just East of Southern Ohio Medical Center | 220 Bed State of the Art Medical Facility | One of the Largest Medical Centers in the Area

### Strong Brand, Exceptional Operator

- ✓ Legacy Apple III, LLC | 20 Strong Performing Unit Entity
- ✓ Part of the Thrive Restaurant Group Family | Experience Operating in the Restaurant Industry Since 1966
- ✓ Thrive Restaurant Group Is Comprised of More Than 80 Restaurant Locations Across 11 States | Includes the Operations of 59 Applebee's Restaurants
- ✓ Long Term Operational History | Restaurant Has Been in Operation Since 2002





# Financial Analysis & Investment Summary Applebee's PRICE: \$1,851,852 | CAP RATE: 6.75% | RENT: \$125,000

PROPERTY DESCRIPTION		RENT SCHEDULE			
Property	Applebee's	Lease Year(s)	Annual Rent	Monthly Rent	Rent Escalation
Property Address	4610 Gallia St	Year 1	\$125,000	\$10,417	-
City, State ZIP	New Boston, OH 45662	Year 2	\$126,875	\$10,573	1.50%
Building Size (SF)	5,378	Year 3	\$128,778	\$10,732	1.50%
Lot Size (Acres)	+/- 1.25	Year 4	\$130,710	\$10,892	1.50%
Type of Ownership	Fee Simple	Year 5	\$132,670	\$11,056	1.50%
THE OFFERING		Year 6	\$134,661	\$11,222	1.50%
Purchase Price	\$1,851,852	Year 7	\$136,680	\$11,390	1.50%
CAP Rate	6.75%	Year 8	\$138,731	\$11,561	1.50%
		Year 9	\$140,812	\$11,734	1.50%
Annual Rent	\$125,000	Year 10	\$142,924	\$11,910	1.50%
L	EASE SUMMARY	Year 11	\$145,068	\$12,089	1.50%
Tenant / Guarantor	Legacy Apple III, LLC	Year 12	\$147,244	\$12,270	1.50%
Lease Term	15 Years	Year 13	\$149,452	\$12,454	1.50%
Lease Commencement	Close of Escrow	Year 14	\$151,694	\$12,641	1.50%
Lease Expiration	15 Years from the Close of Escrow	Year 15	\$153,969	\$12,831	1.50%
Lease Term Remaining	15 Years				
Lease Type	Triple Net (NNN)				
Roof & Structure	Tenant Responsible				
Options to Renew	Four (4), Five (5)-Year			blobo	o'c
Rental Increases	1.50% Annually		<b>N</b>	JIEDE	<b>CJ</b>

Marcus Millichap

### **Concept & Tenant Overview**



#### **ABOUT APPLEBEE'S**

Founded nearly four decades ago on the principles of exceptional value and family fun, Applebee's Services, Inc. operates what is today the largest casual-dining chain in the world. This prominent eatery draws people of all ages and lifestyles with its fun, family-friendly atmosphere and signature bar and grill menu.

Headquartered in Glendale, CA, Applebee's has been providing customers with great service and even better food since 1980. With over 2,000 locations worldwide, Applebee's is an iconic chain that has strong brand recognition in not only America, but Europe, South America, and the Middle East as well. Applebee's prides itself in the commitment it makes to provide not only the best American food possible, but it's commitment to providing customers with a great dining experience for over 40 years now.

Applebee's continues to grow and prosper, and further differentiates itself with innovative attractions, like the popular Carside to Go service available at many of its restaurants. And the company continually works to add greater value and broaden its appeal, as evidence by the "It's a Whole New Neighborhood" campaign, indicative of a fresh re-energizing approach and promise of new, enticing menu items.

#### **ABOUT THRIVE RESTAURANT GROUP**


Legacy Apple III, LLC is a part of the Thrive Restaurant Group, which is a seasoned restaurant operator with more than 50 years of experience in the industry. Thrive Restaurant Group has been operating in the restaurant space since 1966 when Darrel Rolph became a Pizza Hut franchisee and opened his first store. From there the brand took off, expanding rapidly.

In 1998, Thrive Restaurant Group built 9 Applebee's in Iowa and well as acquiring 16 Applebee's in Iowa and Illinois. This started a long and successful partnership with Applebee's, as they have grown their operational footprint of the brand to 59 restaurants, including their most recent acquisition of 20 units. Thrive Restaurant Group continues its successful operational career and is expected to further grow their operations footprint in the years to come.















#### David Rolph – Chairman

David began his restaurant career in 1970 as an Assistant Manager at Pizza Hut – just to help pay for college. This job turned into ownership of 26 Pizza Huts across Virginia, West Virginia, and Florida, and a 40 year partnership with his brother, Darrel. David and Darrel started Sasnak Management in 1973 and their own restaurant concept in 1981, which was a casual dining Mexican restaurant called Carlos O'Kelly's. By the time they sold their Pizza Huts in 1994, they were operating 24 Carlos restaurants in 10 states between Kansas and Washington, DC. Carlos continued to grow by 3 to 4 stores per year for the next decade. In 1998, they bought 16 Applebee's in Iowa and Illinois and have since built 9 more. These 25 units make up Apple Corps, LP. Darrel passed away in 2011. A new partnership with David's son, Jon, led to the acquisition of 16 stores across South Dakota, Iowa, and Tennessee in April and July of 2018. These stores operate under the banner of Legacy Apple, LLC. David plays guitar in a local band, and he's an avid pilot, fly fisherman, and grandfather.



#### Jon Rolph – President & CEO

After graduating from Baylor University, Jon joined the family business in 2002. He held a number of key positions in the company, including restaurant-level operations, V.P. of Administration & Marketing, and as COO of Carlos O'Kelly's, eventually succeeding his father as President of Sasnak Management, which was rebranded to Thrive Restaurant Group in 2019. Jon has served on the boards of several local and national organizations. Currently, Jon is on the Board of Directors of Intrust Bank, Greater Wichita Partnership Co-Chair, Applebee's Franchise Tech Council Chairman, and Applebee's Franchise Business Council Vice President, he is also the Secretary and Board Member for Centralized Supply Chain Services. Most recently, he was appointed to the Kansas Board of Regents. In 2015 he partnered with High Touch Technologies to engineer a modern Point of Sale system for restaurants, which was named Nigel. In 2017 Jon and his wife, Lauren, founded HomeGrown, a breakfast/lunch eatery, and launched Nigel at the opening. Two years later, two more HomeGrown locations opened along with an emerging pie concept, Peace, Love & Pie.



### **Greg Stroud – CFO**

Greg joined Thrive in 2017 as Chief Financial Officer. He's originally from New Mexico, a graduate of New Mexico State University, and a graduate of the GE Financial Services Training Program. He began his career managing tax and financial processes and developing Six Sigma expertise at General Electric. He joined Koch Industries in 1997, where he led multiple organizations including Risk Management, Procurement, Information Technology, Indirect Tax, and Accounting. His leadership spanned employees in 6 countries and across corporate-wide capabilities that touched every Koch company. In the community, he coached youth sports for 10 years, served in youth ministry for 15 years, and serves on the Elder Board at Pathway Church for the past 8 years. He also serves on the Advisory Board for a regional design-build construction firm.







#### **Mike Coffey - COO**

Mike started his restaurant career as a manager for Bennigan's restaurant in 1992 after completing his Officer Basic Course with the US Army Reserve. He was promoted to GM in 1994. In 1996, Mike joined Chili's as a manager. During his 21 year tenure with Chili's he was promoted to GM in 1997, Area Director in 2001, and to Regional Director in 2011, where he supervised 64 restaurants located in North Carolina, South Carolina, West Virginia and Virginia. Mike spent a year as an Area Operating Partner with Panera Bread in 2017 before joining Thrive Restaurant Group as the COO of their Applebee's division in 2018. Mike is an Applebee's Culinary Test Partner and was elected to the Applebee's Franchise Operations Council in 2019.



#### **Ryan Bond - CPO**

Ryan joined Thrive in April 2011. He brought with him a wide variety of work experiences – he has worked in start-ups, pharmaceuticals, manufacturing and higher education -- in sales, business development and teaching faculty roles. Additionally, he's helped and equipped more than two-dozen organizations to achieve better futures for themselves through his organization development consulting. Ryan has led and contributed to a variety of projects with the common theme of creating experiences that bring out the best in our brands, each other and our guests. Some of that work is tangible -- restaurant design, training programs, process improvement; and some conceptual -- asking questions, shaping mindsets, leadership development, and brand design. In 2019 Ryan became Thrive's Chief People Officer and was elected to the Applebee's Franchise People Council.

	Brand Involvement and Individual Awards		Recent Company-Wide Recognition	
	Jon Rolph	Mike Coffey	• 2017 - Highest Guest Retention	
•	Chairman - Franchise Technology Council	Member - Franchise Operations Council	• 2018 - Deal Maker of the Year	
•	Vice President - Franchise Business Council	Culinary Test Partner	• 2018 - Culinary Innovator of the Year	
•	Secretary & Board of Directors - Centralized Supply Chain Service	Ryan Bond	• 2019 - Culinary Partner of the Year	
		Member - Franchise People Council	• 2019 - Top 10 in Ticket Times	

### Marcus & Millichap



11

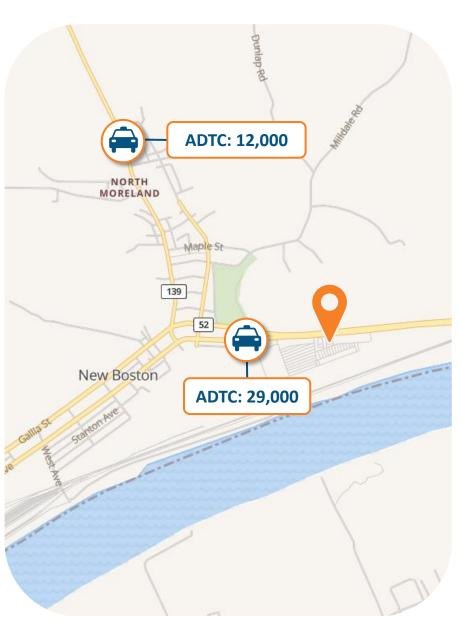
The subject investment property is situated along Gallia St, which is a main thoroughfare running directly through the heart of New Boston and connecting the city to nearby Portsmouth. The road brings approximately 29,000 vehicles, on average, directly past the subject property each day. Additionally, nearby Harrisonville Rd brings an additional

**Location Overview** 

Portsmouth. The road brings approximately 29,000 vehicles, on average, directly past the subject property each day. Additionally, nearby Harrisonville Rd brings an additional 12,000 vehicles into the immediate area, on average, each day. There are approximately 13,000 people living within a three-mile radius of the subject property and 15,000 living within a five-mile radius.

The subject property benefits from being well-positioned in a highly dense retail corridor consisting of national and local tenants, shopping centers and manufacturing facilities. Major national retail and restaurant concepts in the immediate area include: Advance Auto, KFC, CVS, Walmart, Arby's, Bob Evans, Gordmans, GNC, Ollie's Bargain, Outlet, and Dollar General. In addition to these numerous retail and restaurant concepts, the subject property benefits from being located approximately three miles east of the Southern Ohio Medical Center. This 220-bed state-of-the-art medical facility provides emergency and surgical care, as well as a wide range of other healthcare services. As one of the largest medical facilities in the region, Southern Ohio Medical Center attracts patients from all over the Southern Ohio region.

New Boston is a village in Scioto County, Ohio along the Ohio River. New Boston is located approximately five miles east of Portsmouth, Ohio, which is a city in, as well as the county seat of, Scioto County, Ohio. Portsmouth sits in southern Ohio, located approximately 41 miles south of Chillicothe and approximately 115 miles west of Cincinnati. Portsmouth major employers include Southern Ohio Medical Center, Kings Daughters Medical Center, Shawnee State University, Norfolk Southern Corp and OSCO Industries. The city has a history tied to nuclear engineering thanks to the Portsmouth Gaseous Diffusion Plant, which is located just outside of the city. The plant has earned recognition for its efforts to transform from a plant that was focused on enriching uranium for nuclear weapons in the 1960s to currently focusing on producing clean fuel for other commercial nuclear plants. Currently, there is a significant development plan surrounding the plant, which is being funded by Fluor/B&W. Graf Brothers Flooring and Lumber, the world's largest manufacturer of rift and guartered oak products has a significant presence in the city. The company operates two major satellite lumber yards in the city. Another internationally recognizable company with significant operations in the city is Sole Choice Inc., which is one of the largest manufacturers of shoelaces in the world.

















# **Surrounding Area Photos**

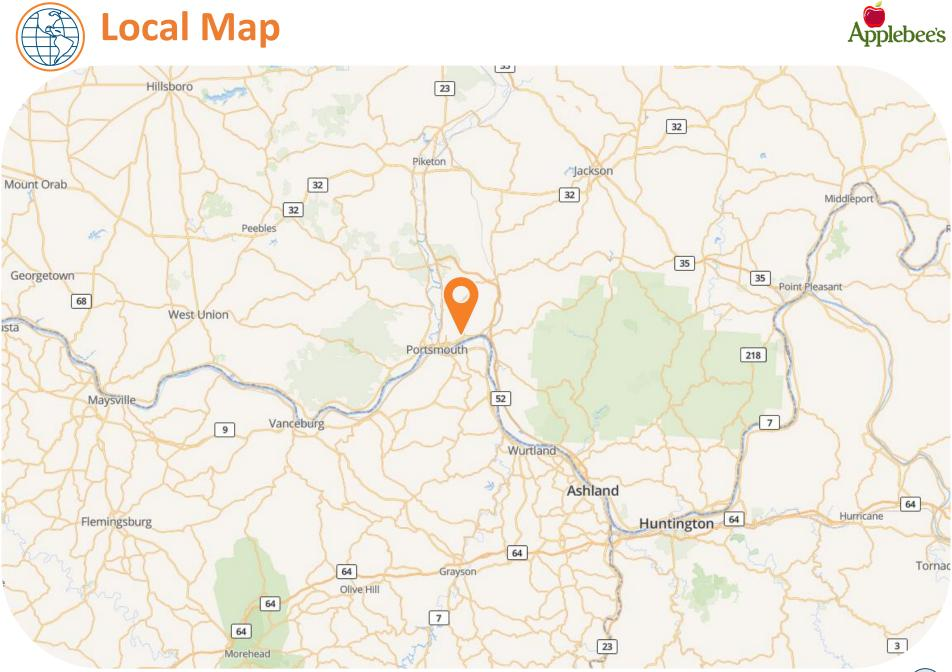












14)

Regional	Map		Applebee's
City Madison Milwaukee	Muskegon Saginaw Lansing	Toronto Rochester Buffalo	Syracuse
Waterloo Dubuque	Detroit	- And	Binghamton
Cedar Rapids Chicago S Davenport	Toledo	Cleveland	- Litte
	Fort Wayne OHIO	Youngstown	Wilkes-Barre Bridgeport
Burlington Peoria		State conege	New York
YEN	Kokomo -	Pittsburgh	isburg
Quincy Springfield	Indianapolis		Philadelphia
*		Cumberland	Atlantic City
Columbia	Cincinnati	Washing	
Jefferson City St. Louis	500	S S S S S S S S S S S S S S S S S S S	
	Frankfort	Charleston	a le m
Carbondale	lle not the	Beckley	N TT
		Lynchburg Richmor	d a
ield Paducah B	owling Green	1	Virginia Beach
Poplar Bluff	ville	A A A	vinginia beach
and the second s	lashville	Greensboro	Kitty Hawk
Jonesboro	Knoxville	ville the second second	at the
Memphis		Charlotte	5
And and an an	Huntsville	Fayetteville	
Tupelo	Anders		
s - Tupelo		Wilmington	

### Marcus & Millichap



# Demographics



	F CARLES AND A CARLES A
[3]	M M
Eucasville	
62	3 139
	Minford
Arion Cla	rktown
M Dermott Rushtown	Pinkaman
(3)	823 Fouth Web
	Scioto Furnate
Rosemour	(33)
	Ashley Corner
West Portsmouth	Sciolodale
I UNION IN AN BOOM	
E2 Potsmouth	
Potsmouth South core	heelersburg
123 Friendship	
Friendship 7	522
S & 8	
O A A A A A A A A A A A A A A A A A A A	OHIO
incy 10	Franklin
784	Furnace
	P" F
(102)	Haverhill
	(827) Greenup
'on York	2 (57)
(2070)	1 Wurtland
heal	


	3 Miles	5 Miles	10 Miles
POPULATION			
2023 Projection	12,931	15,315	17,537
2018 Estimate	12,855	15,166	17,339
2010 Census	12,807	15,060	17,188
2000 Census	13,278	15,617	17,785
INCOME			
Average	\$71,971	\$71,593	\$73,175
Median	\$61,372	\$60,899	\$61,871
Per Capita	\$30,218	\$29,934	\$30,142
HOUSEHOLDS			
2023 Projection	5,461	6,446	7,273
2018 Estimate	5,366	6,310	7,110
2010 Census	5,340	6,255	7,034
2000 Census	5,146	6,046	6,782
HOUSING			
2018	\$140,664	\$141,455	\$143,185
EMPLOYMENT			
2018 Daytime Population	15,707	18,072	19,263
2018 Unemployment	2.99%	2.79%	2.66%
2018 Median Time Traveled	12 Mins	12 Mins	13 Mins
RACE & ETHNICITY			
White	91.48%	91.90%	92.54%
Native American	0.14%	0.12%	0.11%
African American	1.51%	1.35%	1.24%
Asian/Pacific Islander	1.71%	1.59%	1.43%





### **Market Overview**





### Portsmouth

Portsmouth is a city in, as well as the county seat of, Scioto County, Ohio. Portsmouth sits in southern Ohio, located approximately 41 miles south of Chillicothe and approximately 115 miles west of Cincinnati. Portsmouth major employers include Southern Ohio Medical Center, Kings Daughters Medical Center, Shawnee State University, Norfolk Southern Corp and OSCO Industries. The city has a history tied to nuclear engineering thanks to the Portsmouth Gaseous Diffusion Plant, which is located just outside of the city. The plant has earned recognition for its efforts to transform from a plant that was focused on enriching uranium for nuclear weapons in the 1960s to currently focusing on producing clean fuel for other commercial nuclear plants. Currently, there is a significant development plan surrounding the plant, which is being funded by Fluor/B&W. Graf Brothers Flooring and Lumber, the world's largest manufacturer of rift and quartered oak products has a significant presence in the city. The company operates two major satellite lumber yards in the city. Another internationally recognizable company with significant operations in the city is Sole Choice Inc., which is one of the largest manufacturers of shoelaces in the world.

Portsmouth is home to many famous historical landmarks and buildings, including the Columbia Music Arena and Indian Head Rock, which is an 8-ton sandstone boulder, with names and images of important figures in the area carved onto it. Portsmouth also offers its citizens a wide array of outdoor activities, with fourteen parks located within the city limits.



Glen Kunofsky Glen.Kunofsky@marcusmillichap.com 212.430.5115 NY: 10301203289 Nicoletti DePaul <u>Nicoletti.Depaul@marcusmillichap.com</u> 212.430.5186 NY: 10401243775 Matthew Anuszkiewicz <u>Matthew.Anuszkiewicz@marcusmillichap.com</u> 212.430.5129 NY: 10401285141 Read Ziegler Read.Ziegler@marcusmillichap.com 646.805.1490 NY: 104013199262





### **EXCLUSIVE NET LEASE OFFERING**



OH BROKER OF RECORD: Michael Glass Marcus & Millichap Lic.# BRK.2007005898