

EXCLUSIVELY LISTED BY:

STEVEN J. SIEGEL | SENIOR MANAGING DIRECTOR

Executive Director -

Institutional Property Advisors (IPA) Senior Managing Director - Investments National Retail Group

Net Leased Properties Group

(212) 430-5166 Office: (646) 996-3709

E-mail: SSiegel@SJSPartners.com

License: NY: 30SI0857139 NJ: 0015107 CT: REB.0754170

Investment Contacts

STEVEN J. SIEGEL

Executive Director Institutional Property Advisors (IPA) Senior Managing Director - Investments

Office: (212) 430-5166 Cell: (646) 996-3709

E-mail: SSiegel@SJSPartners.com

CT: REB.0754170

License: NY: 30SI0857139 NJ: 0015107

PHIL BIANCAVILLA

Associate DirectorSJS & Partners LLC

Office: (212) 430-5293 Cell: (914) 525-7735

E-mail: PBiancavilla@SJSPartners.com

License: NY: 10401253283

NICHOLAS GILLOTT

Senior Financial Analyst

Office: (646) 805-1455

E-mail: Nicholas.Gillott@MarcusMillichap.com

M&M CAPITAL CORP


CHRISTOPHER MARKS

First Vice President - Capital Markets, Origination

Office: (212) 430-5137 Cell: (516) 448-3293 E-mail: CMarks@ipausa.com

Table of Contents

- 5 Investment Overview
- 6 Offering Summary
- **7** Property Details
- **8** Tenant & Lease Overview
- **9-13** Maps
- 14-16 Demographic & Location Overview



Investment Highlights

- 6422 W Archer Avenue, Chicago Illinois one parcel in from the hard corner of W Archer Avenue and S Narragansett Avenue with a combined traffic count of over 31,900 vehicles.
- Fifth Third Bank has a GLA of 8,100 SF and sits on a .77-acre lot.
- Fifth Third Bank has 12 years remaining in the base term of a NNN ground lease with three options with 15% increases every 5 years though the base term and the options.
- Fifth Third Bank has 1,300+ locations, over \$130 billion in assets, and an S & P credit rating of A-

- Absolute NNN Ground Lease Fifth Third Bank located at The subject property is one mile down the road from Chicago Midway International Airport with over 22,000,000 annual passengers
 - The subject property is surrounded by retail destinations as Home Depot, Target, Sam's Club, Chick-Fil-A, such McDonald's, Burger King, Starbucks, Chipotle, Walgreens, Speedway, Kohls, Ross Dress for Less, and many Others.
 - The subject property is in a dense and affluent infill area of Chicago with a population of over 68,270 people living within a 3-Mile radius with an average household income of \$88,336.

Offering Summary

PRICE

\$10,766,000

| Cap Rate | 4.75% | Price Per SF | \$1,329 |
|---------------------|------------------|-----------------------|-----------|
| Gross Leasable Area | 8,100 SF | Current NOI | \$511,394 |
| Expiration | January 15, 2032 | Lease Years Remaining | 12 |
| Lot Size | .77 Acres | Lease Type | NNN |

Rent Schedule

| PERIOD | COMMENCEMENT DATE | EXPIRATION DATE | ANNUAL RENT | MONTHLY RENT | RPSF | PERCENTAGE INCREASE |
|-------------|-------------------|------------------------|-------------|--------------|----------|---------------------|
| Years 1-3 | 1/16/2007 | 1/15/2010 | \$336,250 | \$28,021 | \$41.51 | 15.00% |
| Years 3-8 | 1/16/2010 | 1/15/2015 | \$386,687 | \$32,224 | \$47.74 | 15.00% |
| Years 8-13 | 1/16/2015 | 1/15/2020 | \$444,690 | \$37,058 | \$54.90 | 15.00% |
| Years 13-18 | 1/16/2020 | 1/15/2025 | \$511,394 | \$42,616 | \$63.14 | 15.00% |
| Years 18-23 | 1/16/2025 | 1/15/2030 | \$588,103 | \$49,009 | \$72.61 | 15.00% |
| Years 23-25 | 1/16/2030 | 1/15/2032 | \$676,319 | \$56,360 | \$83.50 | 15.00% |
| Option 1A | 1/16/2032 | 1/15/2035 | \$676,319 | \$56,360 | \$83.50 | 0.00% |
| Option1B | 1/16/2035 | 1/15/2037 | \$777,766 | \$64,814 | \$96.02 | 15.00% |
| Option 2A | 1/16/2037 | 1/15/2040 | \$777,766 | \$64,814 | \$96.02 | 0.00% |
| Option 2B | 1/16/2040 | 1/15/2042 | \$894,431 | \$74,536 | \$110.42 | 15.00% |
| Option 3A | 1/16/2042 | 1/15/2045 | \$894,431 | \$74,536 | \$110.42 | 0.00% |
| Option3B | 1/16/2045 | 1/15/2047 | \$1,028,596 | \$85,716 | \$126.99 | 15.00% |

Property Details

| Street Address | 6422 W Archer Ave |
|----------------|--------------------------------|
| City State Zip | Chicago, IL 60638 |
| Building SF | 8,100 SF |
| Lot Size | .77 AC |
| Tax ID | 19-07-431-020 to 19-07-431-027 |
| Zoning | N/A |







Tenant & Lease Overview

Tenant Overview - FIFTH THIRD BANK

| Tenant | Fifth Third Bancorp |
|-------------------------------|---------------------|
| Industry | Banking |
| Parent | N/A |
| Public/Private | Public |
| Credit Rating / Rating Agancy | S&P/ A- |
| Number of Stores | 1,300+ |
| Headquarters | Cincinnati, OH |
| Website | www.53.com |
| Year founded | 1858 |
| | |

FIFTH THIRD BANK Lease Abstract

| Tenant Name | Fifth Third Bancorp |
|---------------------|---------------------|
| Original Lease Term | 25 Years |
| Remaining Term | 12 |
| Lease Expiration | 1/15/2032 |
| Lease Type | NNN |
| Ownership Interest | Ground Lease |
| Rent Escalations | 15% Every 5 Years |
| Annual Rent | \$511,394 |
| Rent per GLA | \$63.14 |
| Expenses | None |
| Tenant | Fifth Third Bank |

Fifth Third Bancorp is a diversified financial services company headquartered in Cincinnati, Ohio. As of March 31, 2014, the Company had \$130 billion in assets and operated 17 affiliates with 1,311 full-service Banking Centers, including 104 Bank Mart locations and 2,614 ATMs in Ohio, Kentucky, Indiana, Michigan, Illinois, Florida, Tennessee, West Virginia, Pennsylvania, Missouri, Georgia and North Carolina. Fifth Third operates four main businesses: Commercial Banking, Branch Banking, Consumer Lending, and Investment Advisors.

Fifth Third is among the largest money managers in the Midwest and, as of March 31, 2014, had \$302 billion in assets under care, of which it managed \$26 billion for individuals, corporations and not-for-profit organizations.

Parcel Map



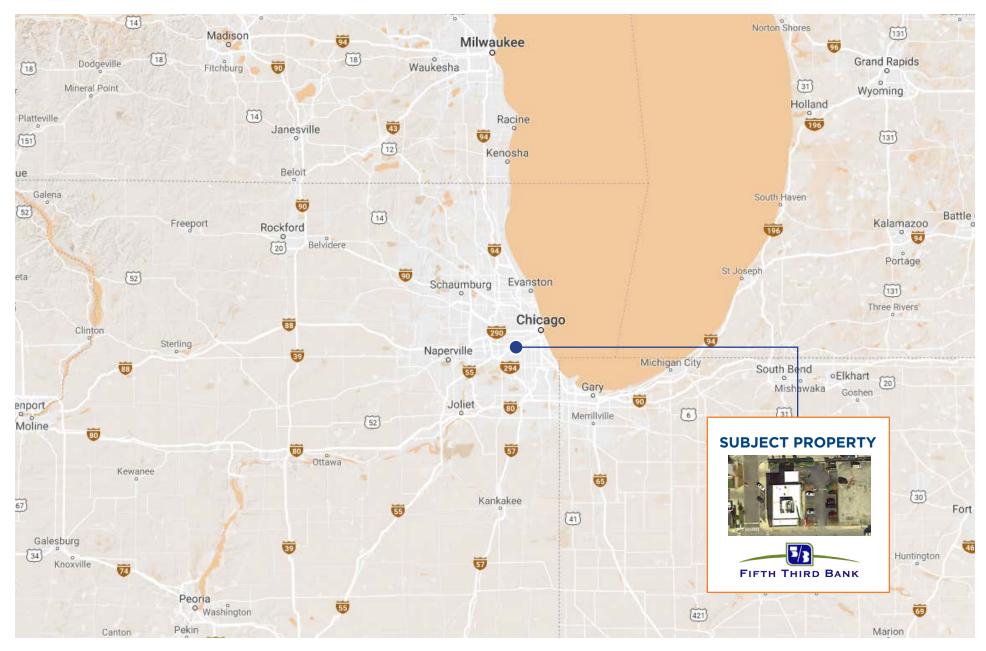
^{*}Borders are approximate and to be used for reference purposes only.

Parcel Map



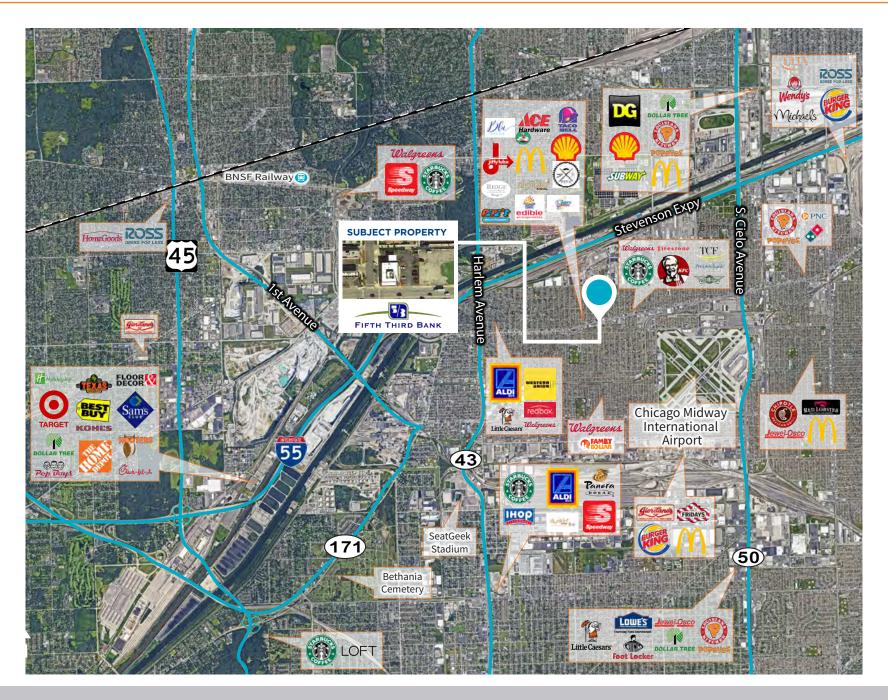
^{*}Borders are approximate and to be used for reference purposes only.

Regional Map



^{*}Borders are approximate and to be used for reference purposes only.

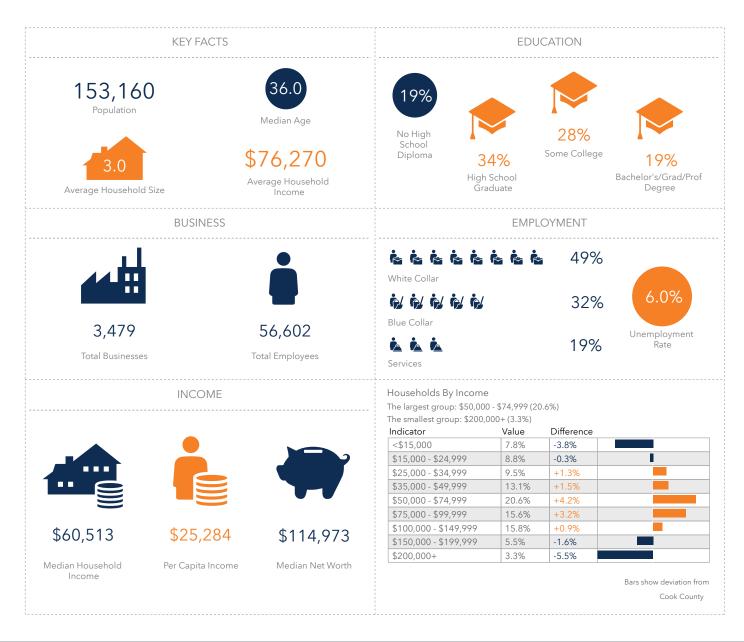
Retail Map





Location Overview

3 MILE RADIUS OF 6422 W ARCHER AVE | CHICAGO, IL



About CHICAGO, Illinois

in the U.S. state of Illinois and the third most populous city in the made it the second most visited city in the nation, as compared United States. With an estimated population of 2,705,994 (2018), with New York City's 65 million visitors in 2018. The city was it is also the most populous city in the Midwestern United States. ranked first in the 2018 Time Out City Life Index, a global quality Chicago is the county seat of Cook County, the second most of life survey of 15,000 people in 32 cities. Landmarks in the city populous county in the US, with a small portion of the northwest include Millennium Park, Navy Pier, the Magnificent Mile, the Art side of the city extending into DuPage County near O'Hare Airport. Institute of Chicago, Museum Campus, the Willis (Sears) Tower, Chicago is the principal city of the Chicago metropolitan area, Grant Park, the Museum of Science and Industry, and Lincoln often referred to as Chicagoland. At nearly 10 million people, the Park Zoo. Chicago's culture includes the visual arts, literature,

Chicago, officially the City of Chicago, is the most populous city Chicago's 58 million domestic and international visitors in 2018 metropolitan area is the third most populous in the United States. film, theatre, comedy (especially improvisational comedy), food, and music, particularly jazz, blues, soul, hip-hop, gospel, and electronic dance music including house music.

(source: https://en.wikipedia.org/wiki/Chicago)







| 2019 Summary | 1 Mile | 3 Miles | 5 Miles |
|-------------------------------|----------|----------|----------|
| Population | 10,788 | 68,279 | 126,301 |
| Households | 3,560 | 22,964 | 41,829 |
| Families | 2,783 | 17,767 | 32,967 |
| Average Household Size | 3.03 | 2.96 | 3.01 |
| Owner Occupied Housing Units | 2,919 | 17,565 | 32,454 |
| Renter Occupied Housing Units | 641 | 5,400 | 9,375 |
| Median Age | 33.6 | 34.0 | 34.1 |
| Median Household Income | \$78,141 | \$75,658 | \$75,199 |
| Average Household Income | \$92,559 | \$88,336 | \$88,538 |
| | | | |

Pulled from STDB.com



Marcus & Millichap