
22 Tolland Tpke





Michael O'Mara 617.239.3616 momara@atlanticretail.com ASKING PRICE \$2,195,362 CAP RATE 6%

BOSTON, MA | CHARLOTTE, NC

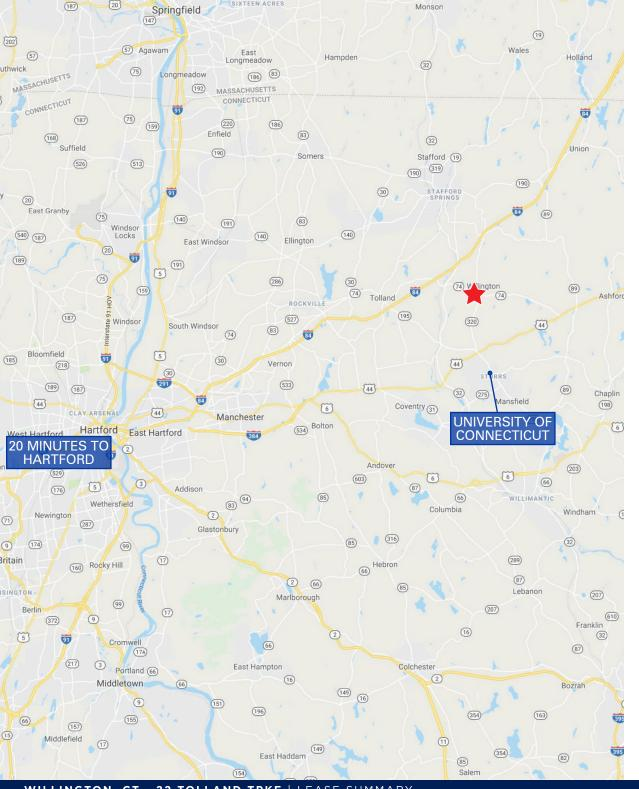
LOS ANGELES, CA

JUPITER, FL

PITTSBURGH, PA

ATLANTICRETAIL.COM



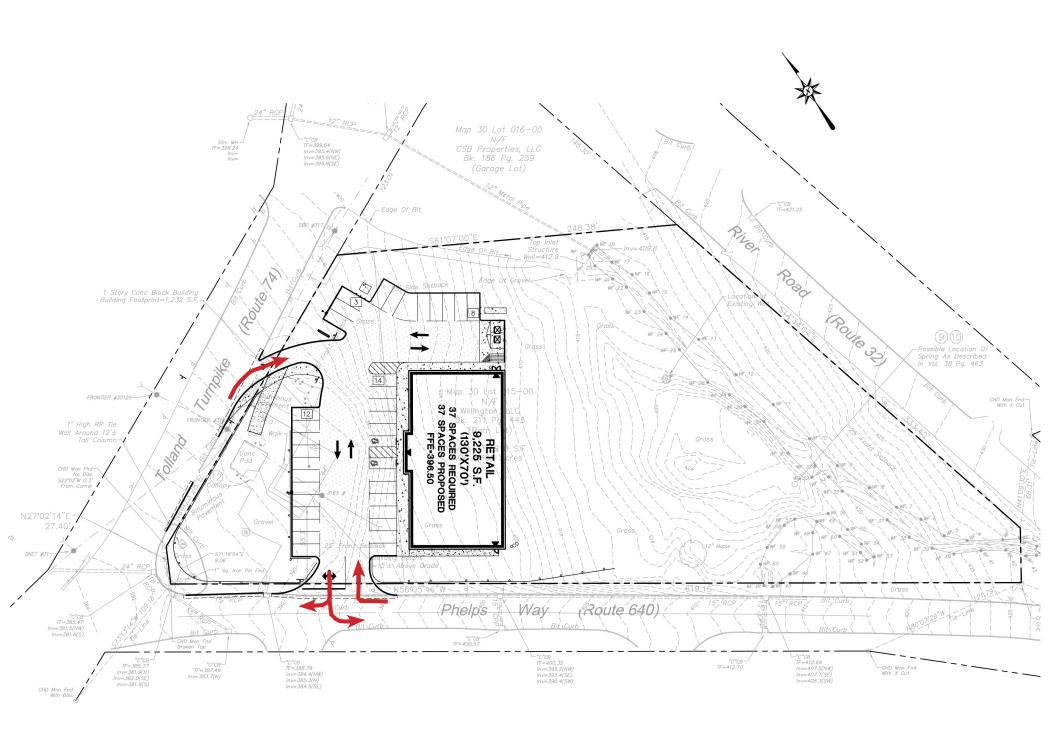


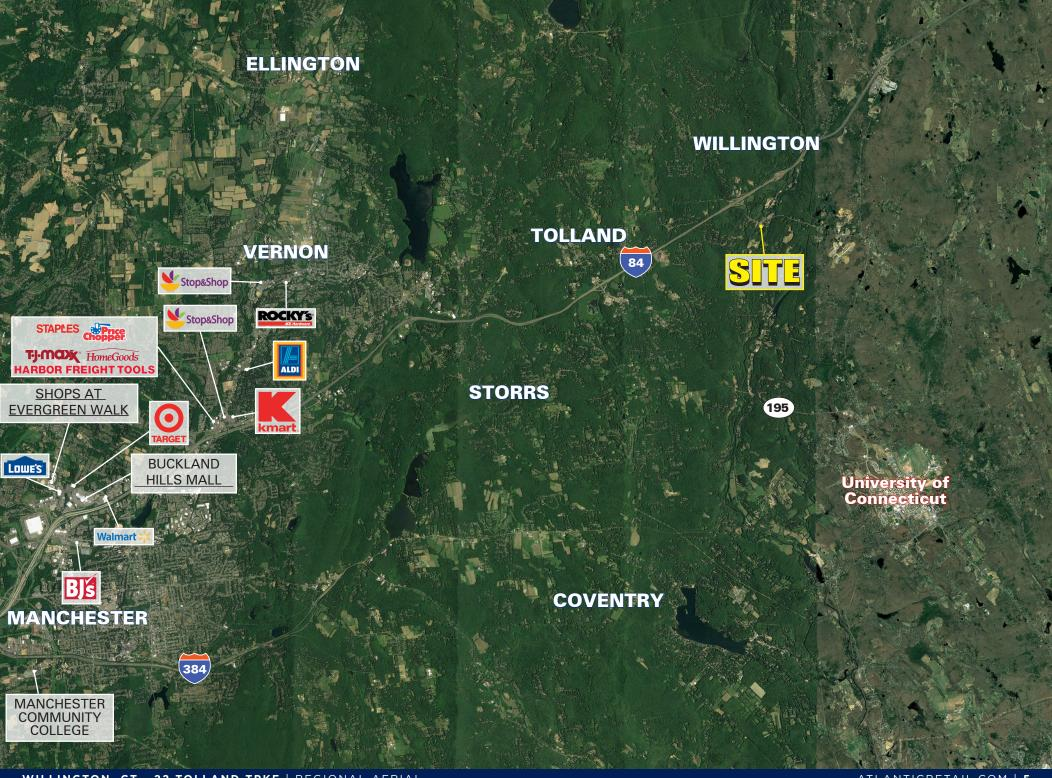
Lease Summary

TENANT	Dollar General		
GUARANTOR	Corporate		
ASKING PRICE	\$2,195,362		
CAP RATE	6%		
ADDRESS	22 Tolland Tpke Willington, CT 06279		
BUILDING SIZE	9,100 SF		
LAND SIZE	2.06 Acres		
YEAR BUILT	2019		
PARKING	37 Spaces		
ANNUAL RENT	\$131,721 (\$14.47/SF)		
LEASE TERM	15 Years		
LEASE TYPE	NNN		
COMMENCEMENT	March 2019		
EXPIRATION	March 2034		
OPTIONS	3 x 5-year options		
LANDLORD	NONE		

Rent Schedule

YEARS	NOI
Years 1 - 15	\$ 131,721 (\$14.47/SF)
Option 1	\$144,888
Years 16 - 20	(\$15.92/SF)
Option 2	\$159,383
Years 21 - 25	(\$17.51/SF)
Option 3	\$175,320
Years 26 - 30	(\$19.27/SF)







Demographics

	2018 DEMOGRAPHICS	5 MILE	7 MILE	10 MILE
POPULATION	Estimated Population	23,362	58,570	116,222
	2023 Projected Population	23,142	58,510	115,973
	2010 Census Population	23,707	58,006	115,110
	2000 Census Population	21,197	49,749	103,150
	Projected Annual Growth (2017-2022)	-0.19%	-0.02%	-0.04%
	Historical Annual Growth (2000-2010)			
	Estimated Households	8,470	18,012	41,800
	2023 Projected Households	8,396	18,026	41,757
	2010 Census Households	8,562	17,460	40,991
	2000 Census Households	7,783	16,041	37,937
	Projected Annual Growth (2017-2022)	-0.18%	0.02%	-0.02%
	Historical Annual Growth (2000-2010)			
INCOME	Est. HH Income \$200,000+	11.9%	9.7%	7.8%
	Est. HH Income \$150,000-\$199,999	11.4%	10.6%	9.2%
	Est. HH Income \$100,000-\$149,999	19.5%	19.4%	19.5%
	Est. HH Income \$75,000-\$99,999	13.3%	14.2%	15.0%
	Est. HH Income \$50,000-\$74,999	14.6%	16.0%	16.8%
	Est. HH Income \$35,000-\$49,999	9.6%	9.9%	12.2%
	Est. HH Income \$25,000-\$34,999	5.6%	6.1%	6.4%
	Est. HH Income \$15,000-\$24,999	6.4%	6.3%	6.4%
	Est. HH Income Under \$15,000	7.7%	7.8%	6.5%
	Est. Average Household Income	\$111,944	\$105,154	\$98,801
	Est. Median Household Income	\$84,755	\$80,573	\$77,022
RACE	Est. White	89.7%	86.7%	86.8%
	Est. Black	2.2%	3.2%	3.5%
	Est. Asian or Pacific Islander	4.6%	6.2%	5.3%
	Est. American Indian	0.2%	0.2%	0.2%
	Est. Other Races	1.6%	1.7%	1.8%
	Est. Hispanic Population	4.4%	5.3%	5.7%
	Est. Hispanic Population	1,027	3,104	6,627



Confidentiality & Disclaimer

The information contained in the following Marketing Brochure is proprietary and strictly confidential. It is intended to be reviewed only by the party receiving it from Atlantic Retail and should not be made available to any other person or entity without the written consent of Atlantic Retail. This Marketing Brochure has been prepared to provide summary, unverified information to prospective purchasers, and to establish only a preliminary level of interest in the subject property. The information contained herein is not a substitute for a thorough due diligence investigation. Atlantic Retail has not made any investigation, and makes no warranty or representation, with respect to the income or expenses for the subject property, the future projected financial performance of the property, the size and square footage of the property and improvements, the presence or absence of contaminating substances, PCBs or asbestos, the compliance with State and Federal regulations, the physical condition of the improvements thereon, or the financial condition or business prospects of any tenant, or any tenant's plans or intentions to continue its occupancy of the subject property. The information contained in this Marketing Brochure has been obtained from sources we believe to be reliable; however, Atlantic Retail has not verified, and will not verify, any of the information contained herein, nor has Atlantic Retail conducted any investigation regarding these matters and makes no warranty or representation whatsoever regarding the accuracy or completeness of the information provided. All potential buyers must take appropriate measures to verify all of the information set forth herein.

FOR MORE INFORMATION CONTACT

Michael O'Mara

617.239.3616 momara@atlanticretail.com



300 First Avenue | Suite 200 | Needham, MA 02494 | 617.239.3600

BOSTON, MA | CHARLOTTE, NC | JUPITER, FL | LOS ANGELES, CA | PITTSBURGH, PA | ATLANTICRETAIL.COM