Popeyes Louisiana Kitchen Single Tenant Triple Net Lease Investment



Net Lease Real Estate Investment For Sale | 6.4% CAP Rate

3100 Prospect Avenue, Kansas City, Missouri | Greater Kansas City Metropolitan Area





- 2,368 sq ft freestanding building on 22,370 sq ft of land
- Pad site of shopping center with new Sun Fresh Grocery under construction
- Absolute triple net lease with 2% annual rent increases every January 1st
- Lease expires December 31, 2027 with options
- Popeyes Louisiana Kitchen operates and franchises over 1,600 restaurants in the United States and over 2,000 restaurants worldwide
- High visibility with good access, parking, and excellent demographics
- 6.4% CAP Rate based upon January 1, 2017 rent
- Sale Price: \$1,202,000

For Information Contact:

POPEYES LOUISIANA KITCHEN

Single Tenant Triple Net Lease Real Estate Investment - FOR SALE 3100 Prospect Avenue, Kansas City, Missouri | Greater Kansas City Metro Area

INVESTMENT SUMMARY	
Tenant:	Popeyes Louisiana Kitchen
Address:	3100 Prospect Avenue, Kansas City, MO
Location:	31st Street & Prospect Avenue (SWC)
Landlord/Seller:	HCI Properties, LLC
Year Built:	1987
Building Size:	2,368 Sq Ft
Lot Size:	22,370 Sq Ft (.51 Acres)
Parking:	31 +/- spaces
Zoning:	B3-2, Community Business District
Lease Type:	Absolute Triple Net
Lease Info:	Initial Term: 12/23/13 - 12/31/27 Lease has annual 2% increases every January 1st Options: Two 5 year lease options
Price:	\$1,202,000
CAP Rate:	6.4%

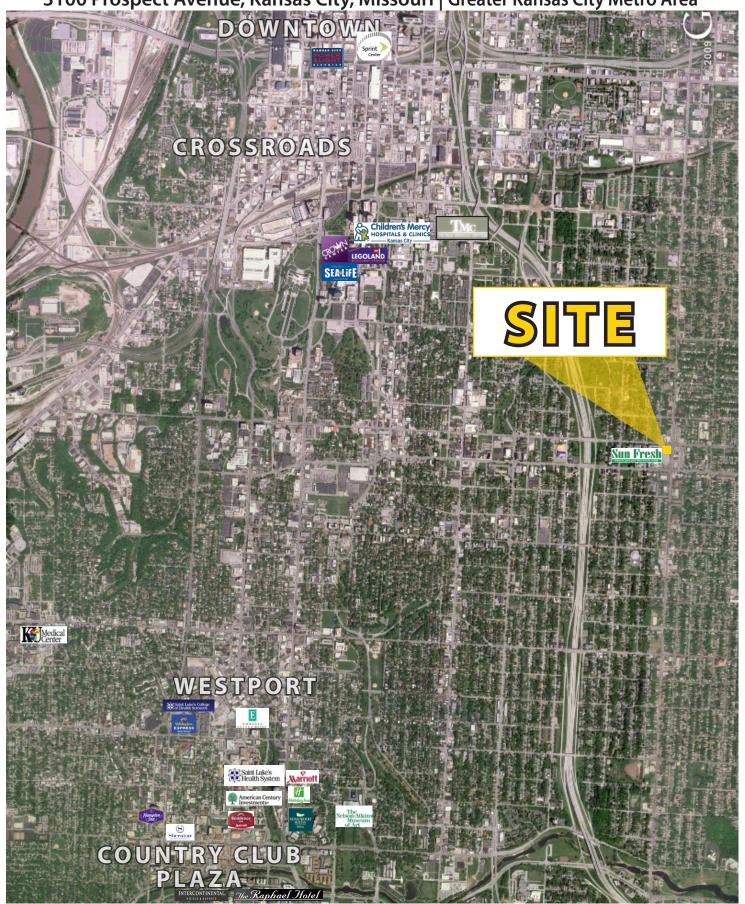
FOR MORE INFORMATION CONTACT

David M. Block 816.412.7400 dblock@blockandco.com



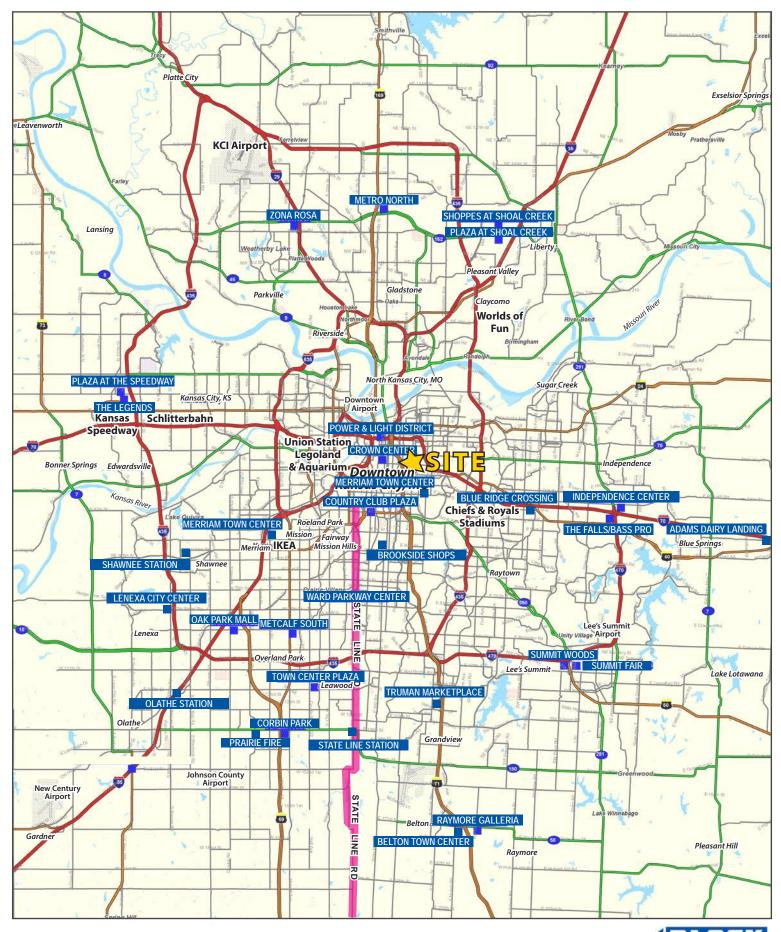
POPEYES LOUISIANA KITCHEN

Single Tenant Triple Net Lease Real Estate Investment - FOR SALE 3100 Prospect Avenue, Kansas City, Missouri | Greater Kansas City Metro Area

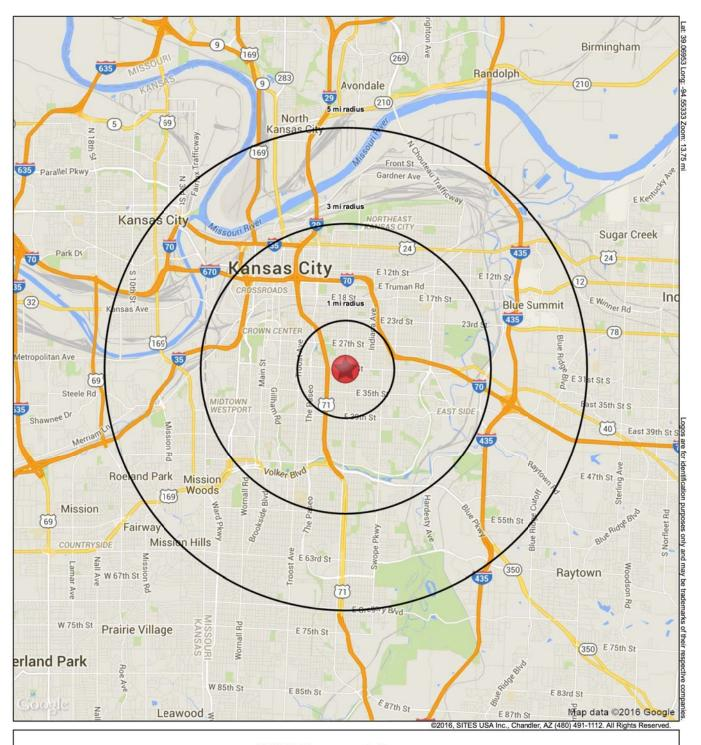




Greater Kansas City Metropolitan Area | Locator Map







3100 Prospect Avenue Kansas City, MO 64128-1559 April 2016



SUMMARY PROFILE

2000-2010 Census, 2015 Estimates with 2020 Projections

Calculated using Weighted Block Centroid from Block Groups

Lat/Lon: 39.0696/-94.5533

3100 Prospect Avenue 1 mi radius 3 mi radius 5 mi radius Kansas City, MO 64128-1559 2015 Estimated Population 16,741 124,902 230,754 17,973 240,831 2020 Projected Population 131,370 POPULATION 2010 Census Population 13.972 111.084 213,385 2000 Census Population 17,905 126,103 234,049 Projected Annual Growth 2015 to 2020 1.5% 1.0% 0.9% Historical Annual Growth 2000 to 2015 -0.4% -0.1% -0.1% 2015 Median Age 37.5 34 34.3 2015 Estimated Households 6,996 56,110 100,094 106,196 2020 Projected Households 7,644 59,903 2010 Census Households 5,685 48,807 90,503 2000 Census Households 97,900 6,940 53,484 Projected Annual Growth 2015 to 2020 1.9% 1.4% 1.2% Historical Annual Growth 2000 to 2015 0.1% 0.1% 0.3% 2015 Estimated White 7.9% 36.4% 46.0% 2015 Estimated Black or African American 87.0% 48.3% 36.9% 2015 Estimated Asian or Pacific Islander 0.3% 2.9% 3.3% 2015 Estimated American Indian or Native Alaskan 0.3% 0.6% 0.6% 2015 Estimated Other Races 11.8% 13.3% 4.6% 2015 Estimated Hispanic 3.5% 16.0% 19.1% \$54,460 2015 Estimated Average Household Income \$29.588 \$43,381 2015 Estimated Median Household Income \$22,454 \$32,184 \$41,658 2015 Estimated Per Capita Income \$23,874 \$12,496 \$19,844 2015 Estimated Elementary (Grade Level 0 to 8) 5.3% 6.4% 6.2% 2015 Estimated Some High School (Grade Level 9 to 11) 15.7% 12.7% 11.8% 2015 Estimated High School Graduate 36.0% 28.0% 27.1% 2015 Estimated Some College 25.7% 21.2% 19.9% 2015 Estimated Associates Degree Only 5.3% 6.4% 6.4% 2015 Estimated Bachelors Degree Only 6.6% 14.9% 16.8% 11.8% 2015 Estimated Graduate Degree 5.4% 10.4% 2015 Estimated Total Businesses 347 8,079 13,977 BUSINESS 2015 Estimated Total Employees 2,611 173,523 278,011 2015 Estimated Employee Population per Business 7.5 21.5 19.9 2015 Estimated Residential Population per Business 48.2 15.5 16.5

016. Sites USA. Chandler, Arizona, 480-491-1112

page 1 of 1

Demographic Source: Applied Geographic Solutions 11/2015, TIGER Geograph

