

Alan Cafiero

First Vice President Investments Director Cell: (201) 240-7367

Office: (201) 742-6118
Alan.Cafiero@marcusmillichap.com



Matt Leszyk

Investment Specialist National Retail Group Cell: (917) 518-4139 Office: (201) 742-6171 Matthew.Leszyk@marcusmillichap.com

## **OFFERING HIGHLIGHTS**

Marcus & Millichap is pleased to exclusively present for sale the 13,500 square foot Walgreens store (formerly Rite Aid) located in Middletown, NY. Situated in Orange County, Middletown is located approximately 20 miles west of Newburgh and 60 miles northwest of New York City.

The property is accessible via multiple points of ingress and egress. In addition to easy accessibility, the location offers a drive-thru and ample parking, 71 spaces including 4 handicap spaces. The immediate vicinity includes local retailers, supermarkets, restaurants, gas and service stations as well as residential and senior housing.

- Net Leased Property (NN) With Minimal Landlord Responsibility
- Strong Store and Rx Sales Please inquire with Listing Agent
- Parking Lot replaced approx. 1 year old (\$100,000)
- Three Five-Year Renewal Options
- Located at Signalized Intersection
- Strategically Located Senior Living Facilities and Community College
- Close Proximity to Interstate and National Retailers
- Drive-Thru

## The Offering

Property Address	61-67 Fulton St. Middletown, NY
Year Built	1996
Type of Ownership	Fee Simple

## Site Description

Parcel Size	1.50 AC
Rentable Square Feet	13,500 SF

## **Building Description**

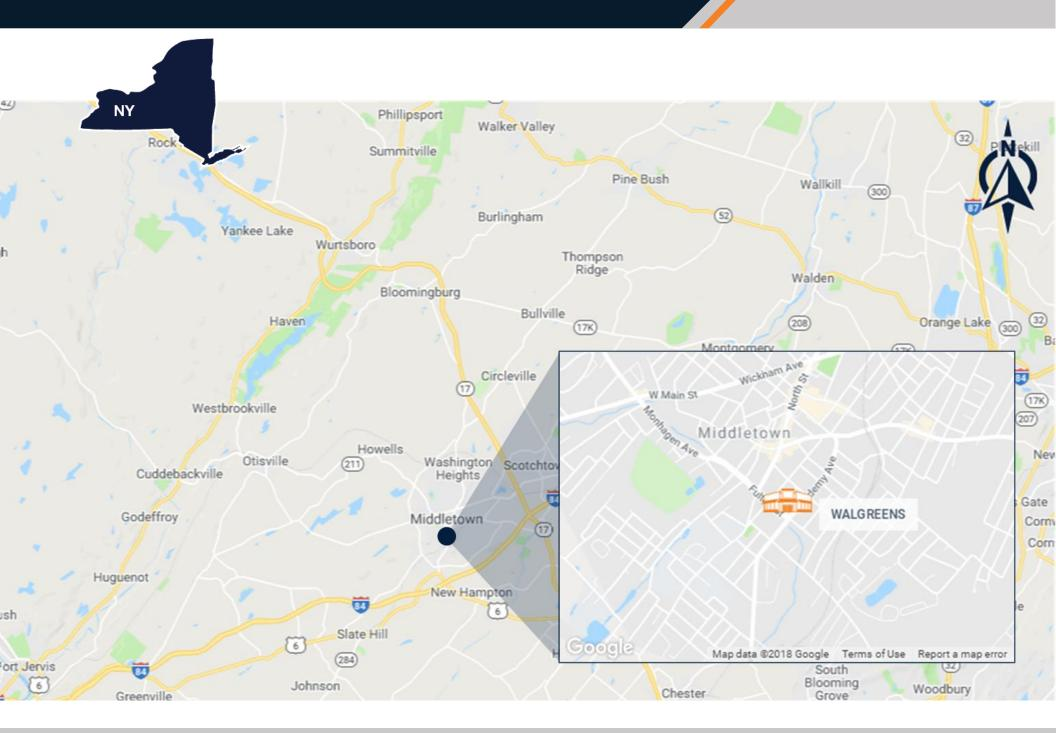
Number of Stories	1
Exterior	Masonry
Parking Surface	Asphalt
Spaces	71
Ratio	5.26/1000 SF

# Walgreens

The Walgreen Company (or simply Walgreens) is an American company that operates as the second-largest pharmacy store chain in the United States behind CVS Health. It specializes in filling prescriptions, health and wellness products, health information, and photo services. As of August 31, 2016, the company operated 8,175 stores in all 50 states, the District of Columbia, Puerto Rico, and the U.S. Virgin Islands. It was founded in Chicago, Illinois, in 1901. The Walgreens headquarters office is in the Chicago suburb of Deerfield, Illinois.

In 2014 the company agreed to purchase the remaining 55% of Switzerland-based Alliance Boots that it did not already own to form a global business. Under the terms of the purchase, the two companies merged to form a new holding company, Walgreens Boots Alliance Inc., on December 31, 2014. Walgreens became a subsidiary of the new company, which retains its Deerfield headquarters and trades on the Nasdaq under the symbol WBA.

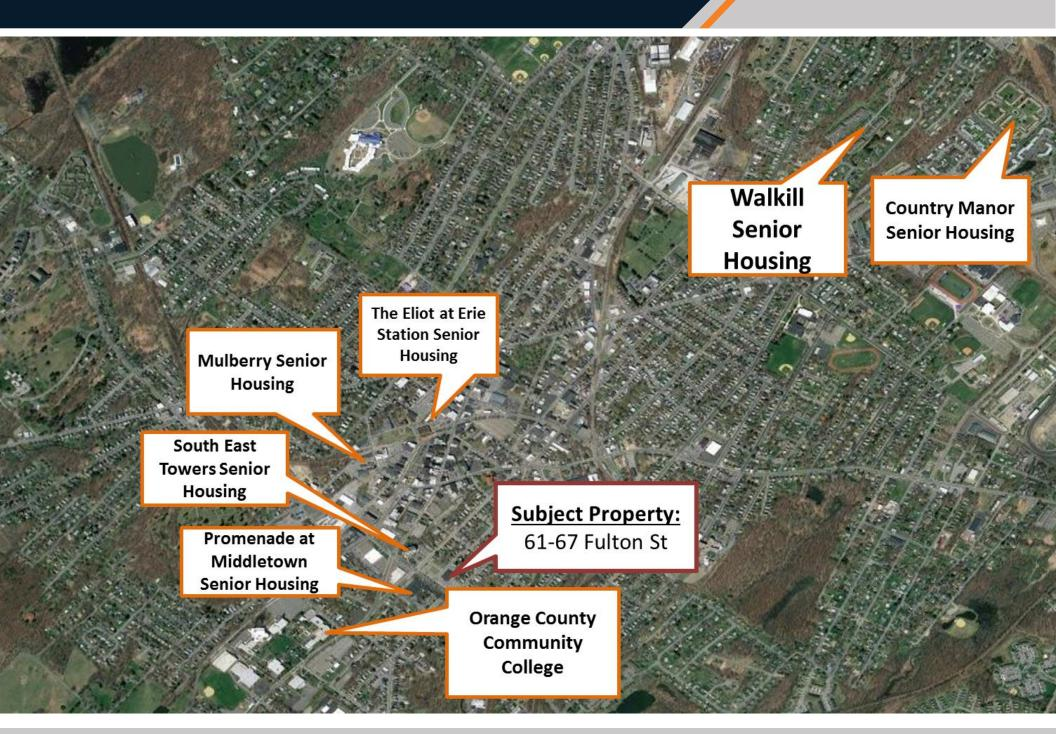
# **REGIONAL MAP**





61-67 Fulton Street





# PROPERTY IMAGES





# FINANCIAL SUMMARY

### **OFFERING SUMMARY**

Price	\$3,278,571
Cap Rate – Current	7.00%
NOI	\$229,500
Rent/SF	\$17.00/SF
Lease Type Landlord Responsible	NN Roof & Structure
Lease Expiration Date	January 31, 2022
Increases	3%, 11%, 12% in options
Options	Three 5-year
Guarantor	Walgreens Boots Alliance, Inc.





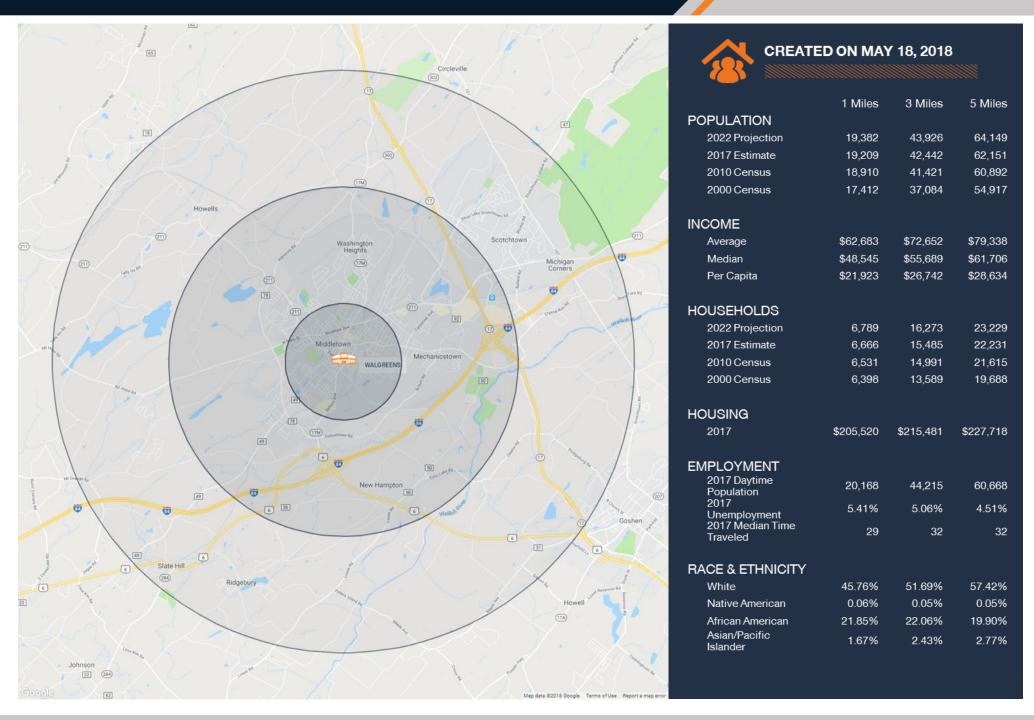
#### PROPERTY DETAIL

Square Footage	13,500 SF
Land Size	1.50 Acres
Year Built	1996
Intersection	Fulton St & Academy Ave
Drive/Thru	Yes
Parking	71 Spaces (5.26 per 1000)

#### **TENANT OVERVIEW**

Tenant Trade Name	Walgreens Boots Alliance, Inc.
Ticker Symbol	NYSE: WBA
Credit Rating/Agency	BBB
Gross Sales (2017)	\$118 Billion
Gross Profit (2017)	\$29 Billion
Locations	14,500+
Headquarters	Deerfield, IL
Website	www.walgreens.com
Year Founded	1901

# DEMOGRAPHIC HIGHLIGHTS





#### **Population**

In 2017, the population in your selected geography is 19,248. The population has changed by 10.22% since 2000. It is estimated that the population in your area will be 19,419.00 five years from now, which represents a change of 0.89% from the current year. The current population is 49.59% male and 50.41% female. The median age of the population in your area is 33.20, compare this to the US average which is 37.83. The population density in your area is 6,115.60 people per square mile.



#### Households

There are currently 6,672 households in your selected geography. The number of households has changed by 4.14% since 2000. It is estimated that the number of households in your area will be 6,794 five years from now, which represents a change of 1.83% from the current year. The average household size in your area is 2.78 persons.



#### Income

In 2017, the median household income for your selected geography is \$48,330, compare this to the US average which is currently \$56,286. The median household income for your area has changed by 29.91% since 2000. It is estimated that the median household income in your area will be \$53,247 five years from now, which represents a change of 10.17% from the current year.

The current year per capita income in your area is \$21,839, compare this to the US average, which is \$30,982. The current year average household income in your area is \$62,507, compare this to the US average which is \$81,217.



#### Race and Ethnicity

The current year racial makeup of your selected area is as follows: 45.71% White, 21.90% Black, 0.06% Native American and 1.66% Asian/Pacific Islander. Compare these to US averages which are: 70.42% White, 12.85% Black, 0.19% Native American and 5.53% Asian/Pacific Islander. People of Hispanic origin are counted independently of race.

People of Hispanic origin make up 46.85% of the current year population in your selected area. Compare this to the US average of 17.88%.



#### Housing

The median housing value in your area was \$205,502 in 2017, compare this to the US average of \$193,953. In 2000, there were 2,765 owner occupied housing units in your area and there were 3,642 renter occupied housing units in your area. The median rent at the time was \$593.



#### **Employment**

In 2017, there are 6,115 employees in your selected area, this is also known as the daytime population. The 2000 Census revealed that 52.52% of employees are employed in white-collar occupations in this geography, and 46.84% are employed in blue-collar occupations. In 2017, unemployment in this area is 5.44%. In 2000, the average time traveled to work was 29.00 minutes.

## **CONFIDENTIALITY & DISCLAIMER**

The information contained in the following Marketing Brochure is proprietary and strictly confidential. It is intended to be reviewed only by the party receiving it from Marcus & Millichap and should not be made available to any other person or entity without the written consent of Marcus & Millichap. This Marketing Brochure has been prepared to provide summary, unverified information to prospective purchasers, and to establish only a preliminary level of interest in the subject property. The information contained herein is not a substitute for a thorough due diligence investigation. Marcus & Millichap has not made any investigation, and makes no warranty or representation, with respect to the income or expenses for the subject property, the future projected financial performance of the property, the size and square footage of the property and improvements, the presence or absence of contaminating substances, PCB's or asbestos, the compliance with State and Federal regulations, the physical condition of the improvements thereon, or the financial condition or business prospects of any tenant, or any tenant's plans or intentions to continue its occupancy of the subject property. The information contained in this Marketing Brochure has been obtained from sources we believe to be reliable; however, Marcus & Millichap has not verified, and will not verify, any of the information contained herein, nor has Marcus & Millichap conducted any investigation regarding these matters and makes no warranty or representation whatsoever regarding the accuracy or completeness of the information provided. All potential buyers must take appropriate measures to verify all of the information set forth herein. Marcus & Millichap is a service mark of Marcus & Millichap Real Estate Investment Services, Inc. © 2017 Marcus & Millichap. All rights reserved.

#### Non-Endorsement Notice

Marcus & Millichap is not affiliated with, sponsored by, or endorsed by any commercial tenant or lessee identified in this marketing package. The presence of any corporation's logo or name is not intended to indicate or imply affiliation with, or sponsorship or endorsement by, said corporation of Marcus & Millichap, its affiliates or subsidiaries, or any agent, product, service, or commercial listing of Marcus & Millichap, and is solely included for the purpose of providing tenant lessee information about this listing to prospective customers.

ALL PROPERTY SHOWINGS ARE BY APPOINTMENT ONLY.
PLEASE CONSULT YOUR MARCUS & MILLICHAP AGENT FOR MORE DETAILS.

Alan Cafiero

First Vice President Investments Director Cell: (201) 240-7367 Office: (201) 742-6118

Alan.Cafiero@marcusmillichap.com

Matt Leszvk

Investment Specialist National Retail Group Cell: (917) 518-4139 Office: (201) 742-6171

Matthew.Leszyk@marcusmillichap.com